

### Lesson 3

### Let's Learn About Pets!



#### Let's review last week's homework:

Choose a picture from your worksheet and write three sentences using ordinals.



First, I will eat some breakfast.

Second, I will call my mom.

Third, I will watch a movie.

# What new words will I learn today?

0

 $\odot$ 

woof meow squeak squawk tweet purr

bark



bark woof meow squeak squawk tweet purr

A C A D E M Y





squak meow squeak woof bark

purr

#### What will I be learning today?



#### 1. Sounds (sh)


2. Alphabetical order

# 3. Watch a film and make predictions







# 1. Let's think about phonics!



#### Let's play tic tac toe!



#### Let's play tic tac toe!




#### Let's play tic tac toe!

This animal sounds like baa baa baa	Take this instead of a bath	This is something you can wear
lf you find one, you'll have good luck	Take this if you want to travel on the sea	This animal lives in the sea and has huge teeth
You can find these on the beach	Go here if you need to buy something	Wear these on your feet




### 2. Let's talk about alphabetical order



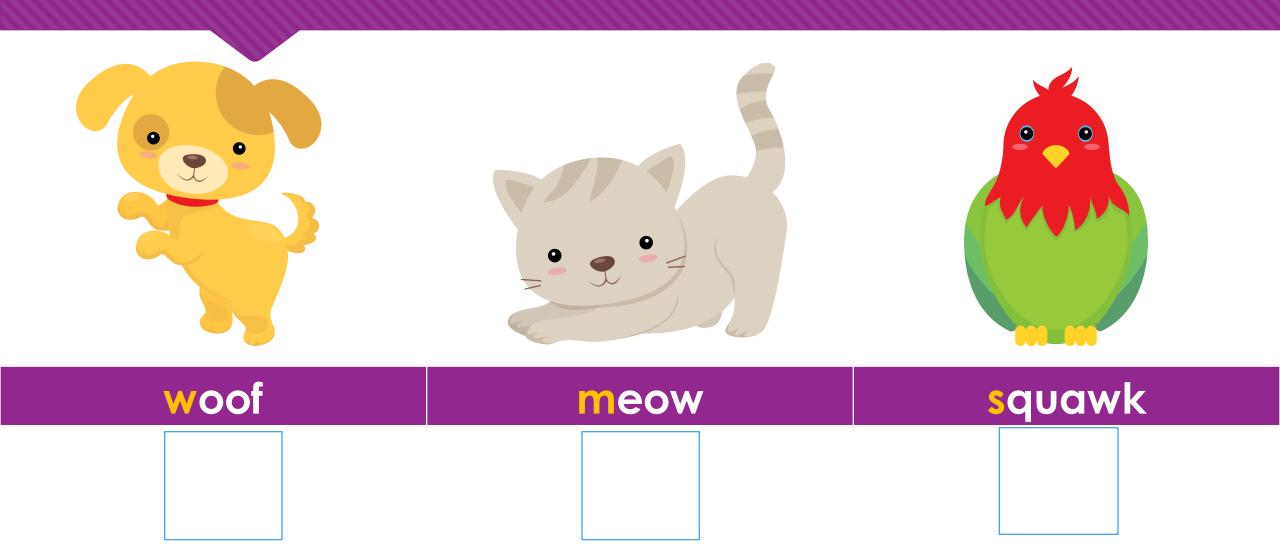






















#### Let's watch a movie together and use prediction!



OWould you like to have a pet? Why or why not?

OWhat kind of pet would you like to have?

ACADEMY Before the movie:

ROSED



#### \*\*Pause the film at 2:40\*\*





OHow does the boy feel about the present? Why?

OWhat do you think will happen at the end of the movie?



A C A D E M Y



Let's finish the movie!



# • Were your predictions correct?

• Do you like the ending? Why or why not?



# What did I learn today?




1. Pet vocabulary

2. Sounds (sh)

3. Alphabetical order

4. Making predictions

# Let's review




#### 1. Pet vocabulary

# Let's review



2. Sounds: SH

# Let's review







# 4. Making predictions



#### Homework.

Using prediction: What do you think the boy and the dog will do tomorrow? Write four sentences.



