



Lesson 4: Let's Review

We have learned so much! Let's review our 1st, 2nd and 3rd lessons!






Let's Review what we have learned so far

Sounds and Words



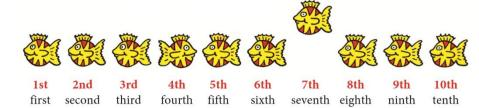
Alphabetical Order



Gestures and Mimes



Ordinals





bee

EE

We're two little e's And we look alike But we make just one sound.

We're two little e's And we look alike But we make just one sound.

free see tree deep sleep keep


feet sheep jeep feed need seed

We're two little e's And we look alike But we make just one sound.


We're two little e's And we look alike But we make just one sound.

(ee says e)












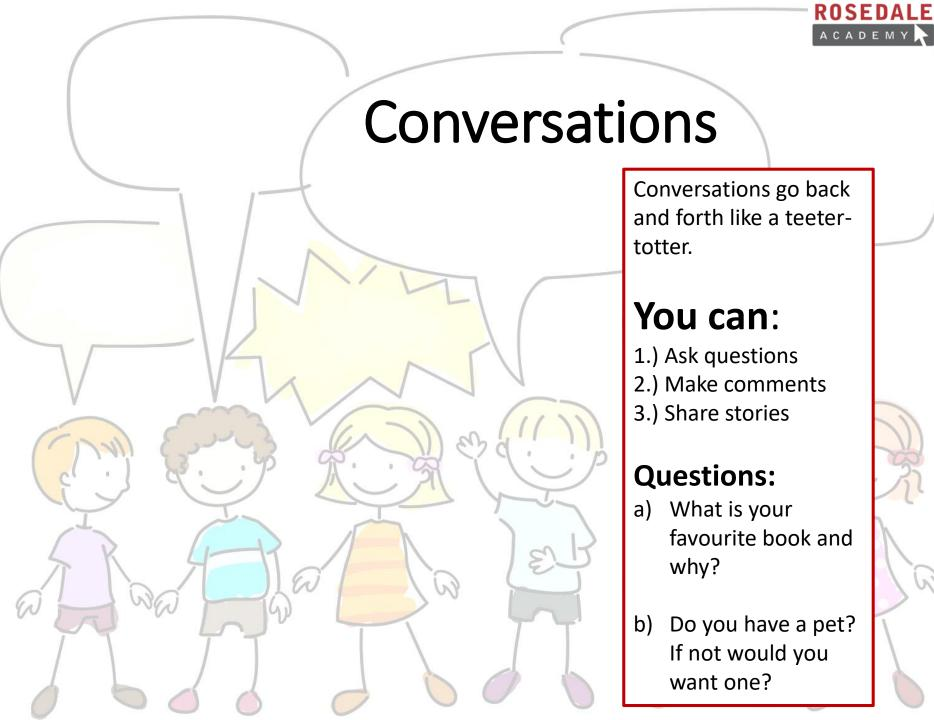


Can / Could / Be Able To



Complete the sentences with can/ could / will be able to:

	1. Jim run very fast when he was 18 years old.	7. She has just turned 4 and she play the violin and the piano .
S	2. Shania Twain sing very well before she lost her voice at 45 years old.	8. He is only 10 years old, but he thinks he change the world .
6	3. He drive a car when he turns 18 years old.	9. Ethan buy a house by the time he turns 35 .
	4. Daniel ride a horse easily, now that he is 20 years old.	10. Jonathan is 6 years old and he say the alphabet backward.
	5. My mother said I talk very early, at only 14 months old .	11. My mother wear so many beautiful clothes when she was a slim 18 years old girl.
	6. My baby walk by 1 year old, because she is very ambitious .	20. I travel all over the world after I turn 60 years old, when I retire.




В	Ι	N	G	Ο
heal	lead	appease	clean	peace
appear	endear	treat	beacon	defeat
meal	beak	Free Space!	sneak	gleam
clear	grease	teach	steam	cream
cleave	beach	cease	bead	leaf

ROSEDALE ACADEMY





ORDINAL NUMBERS





















1st first

2nd second

3rd third

4th fourth

5th fifth

6th sixth

7th seventh eighth

8th

9th

10th ninth tenth



<u>Alphabetical Order</u>

pencil	rubber	desk	scissors
computer	stapler	glue	calculator
globe	paperclips	book	games
notebook	chair	teacher	ruler



Look at the words and write them in alphabetical order on the lines below.





10. _____





12. _____



13. _____



14. _____



15. _____

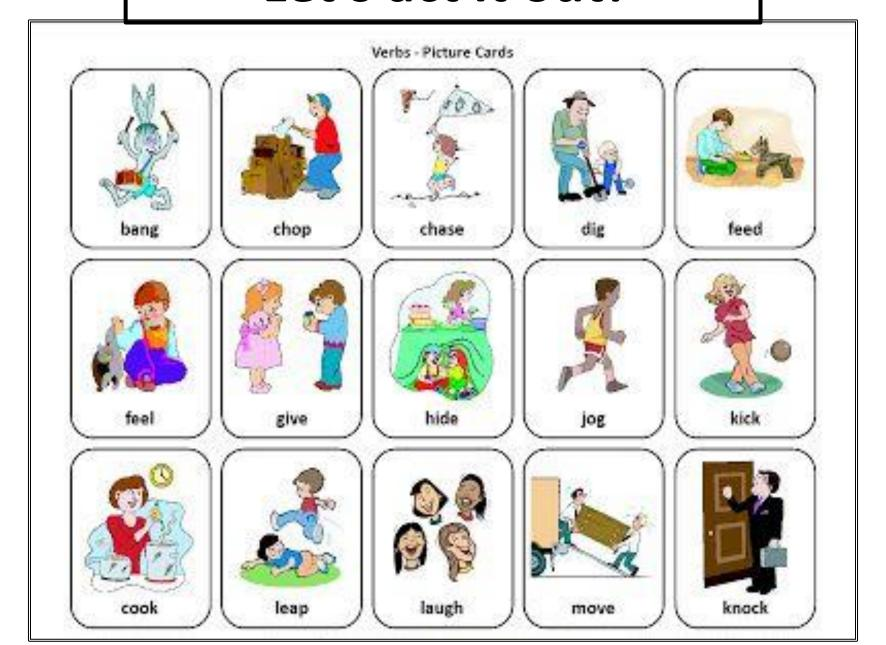
16. _____





Let's act it out!





REVIEW LESSON



HOME WORK

