



Learning to Cook Lesson 6





WE WILL BE LEARNING TO:

- Recognize sounds (oo cook, spoon)
- Use repetition in song
- Categorizing words by theme
- Use prepositions: inside, outside

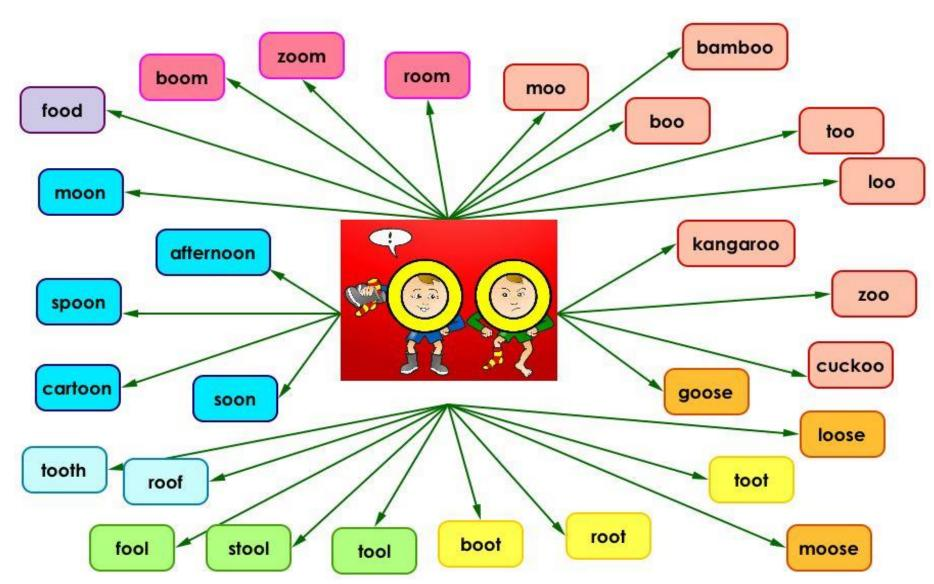


COOK





"OO" FAMILY WORDS







Chutes and Ladders

Exploring the "OO" sound



END	pool	School	blue	flu		clue
N. C.	balloon	Move back 3 spaces.	200	Rude	loop	glue
tool	Super	24	food	true		g00
THE	school	news	duet	∮ ROOP	Read the last Twords.	truthful
pursue	crew	Read all the words in this row.	24	mood	too	START





LET'S TRY COOKING

We have learned a lot about our bodies and how to keep them healthy. Let's try making our very own healthy recipe!





The first step in cooking is to gather all your materials. You will need a blender, washed and chopped strawberries (10), ice cubes (6), 1 cup of milk, cutting board and a knife.











Once you have washed your hands, get a cutting board and begin slicing the strawberries and bananas.





Place all the ingredients into the blender (carefully because a blender has blades inside).







Once all the ingredients are in the blender press the "blend" button and watch the magic happen!





Pour the smoothie into your favourite glass, garnish with a strawberry and enjoy your hard work.





Delicious work chef!



Let's Sing Along!





MAKING GROUPS BY THEME





SORTING BY THEME

Sort: to separate items by like features.

You can sort by:

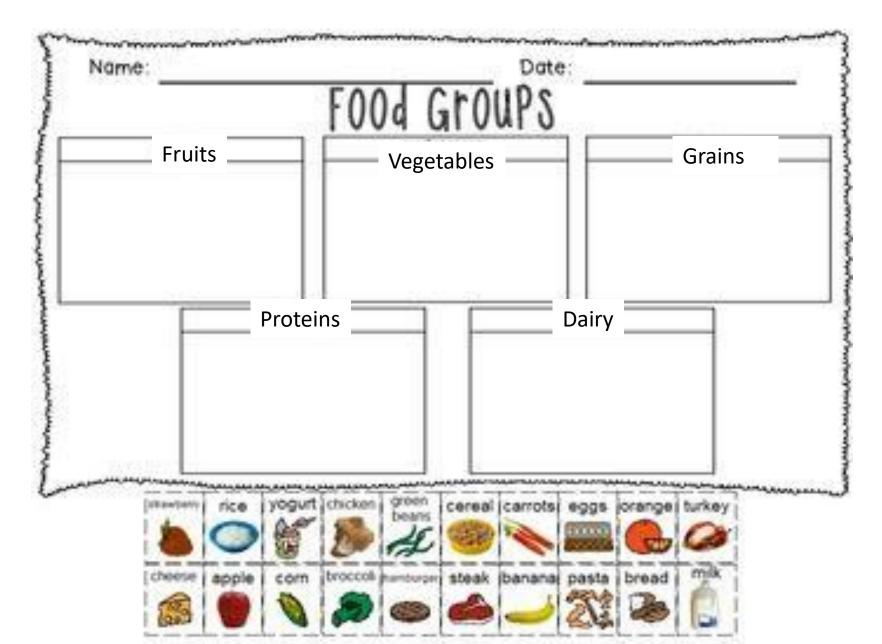
- Theme
- Size
- Colour
- •
- •
- •
- •

Theme: a group of similar objects






LET'S PRACTICE SORTING





KEEP PRACTICING

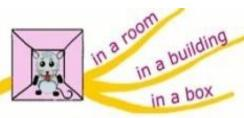


at the top of the page at the bottom of the page AT at school/ at home /at work at a party/ concert/ football match at the traffic lights at somebody's house at the doctor's |hairdresser's ON on her nose a water lily



on a page on the door on the left | on the right on an island

on the bottle on a bus / plane / train on a bicycle / motorcycle on the second floor





IN

in a garden in a town / country

in the city centre

in the sea / river

in the sky / in the world in the beginning / in the end

in a row /in a queue

in a picture

in a book / newspaper


in a mirror

in a car / taxi





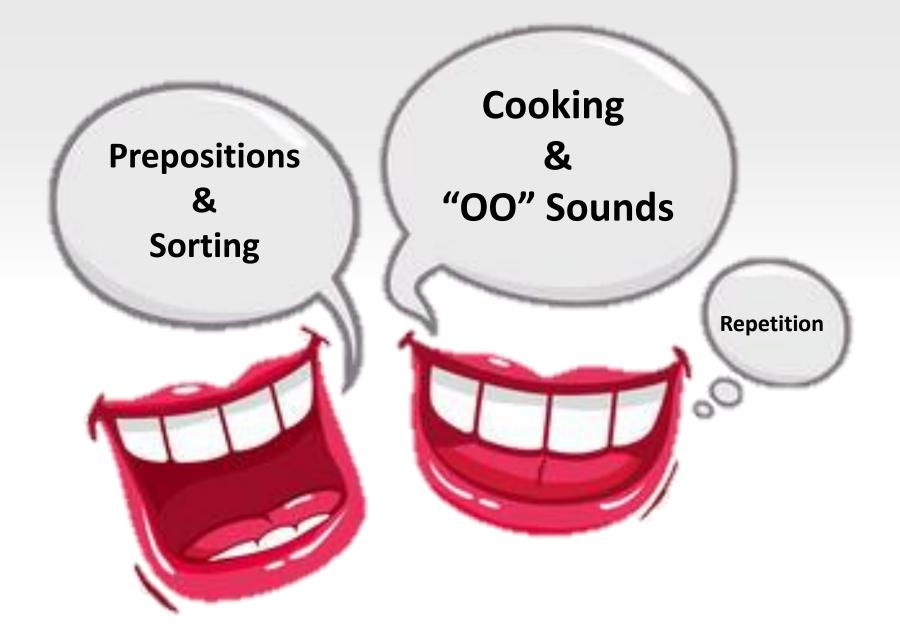
PREPOSITIONS







LET'S REVIEW WHAT WE'VE LEARNED



Homework

Unit 5 Lesson 6 Homework

Name:	sV.	Date:			
00	look _	hook	8		
100000000000000000000000000000000000000	took _	good			
0	cook _	hood			
look	book _	wood	<i>!</i>		
cook	bk	wd	hk		
			N		
cook					
look take	9		_		
will	dinner				
The fish	the	bail off the			
Pull the	ove	r your head.	g.		
I found th		a			
The table	is made of				

Rewrite the word on the line and practice saying it out loud.

Insert the missing letters in each word.

Use the word in an interesting sentence.

Fill in the missing words in each sentence.