

## Safety in the Water Lesson 9

#### The "OA" sound Directions: This, that, these, those Prepositions: Opposites, near, far

# • We Will be Learning

ROSEDA

ACADEM

1.) The "oa" sound

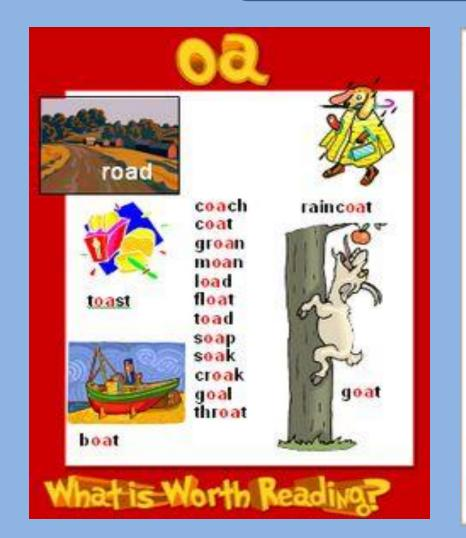
2.) Directions: this, that, these, those

3.) Prepositions: opposite and near

4.) Health and safety: Water safety




### The "OA" Sound



toad	boat	coat
loaf	goat	float



# "OA" Let's Practice









Action: Bring a hand over your mouth, as if something has gone wrong, and say oh!

Oh, did you see the billy **goat**? /oa/-/oa/, /oa/-/oa/. Oh, did you see the billy goat, under the old oak tree?


### Some silly rhymes

a g<mark>oa</mark>t on a b<mark>oa</mark>t

a c<mark>oa</mark>t on a

g<mark>oa</mark>t

a t<mark>oa</mark>d in the r<mark>oa</mark>d

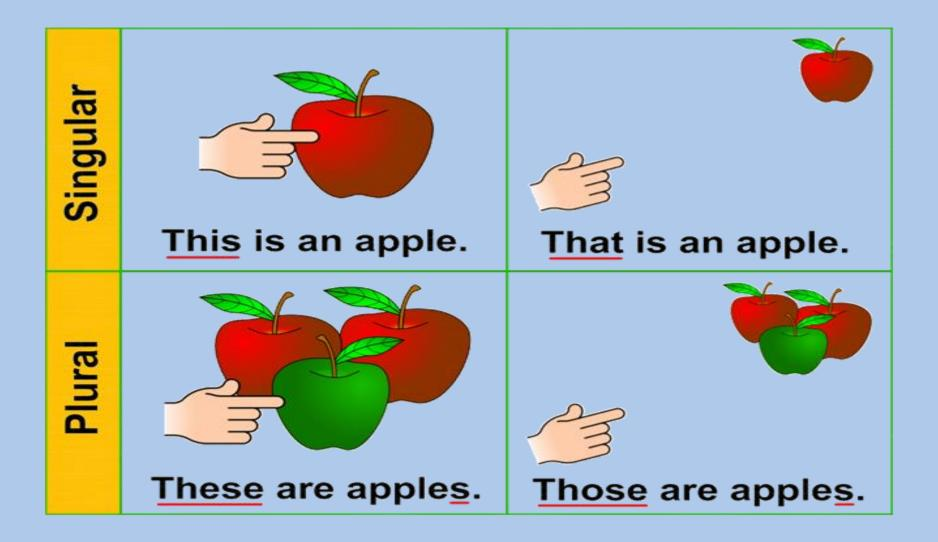




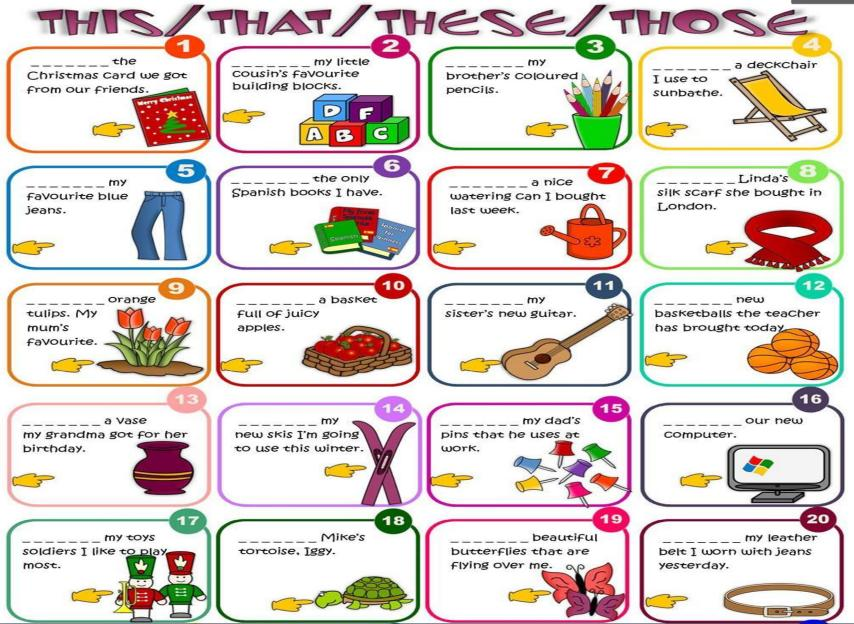
### Could you? Would you? With a **goat**? Could you? Would you? On a **boat**?



### How might you ask for the apple?














When it's super hot outside, you cool off in the water. But let's go over some water safety rules before you jump in!



First, you should always check to be sure that there is a lifeguard on duty. Next, you need a swimming buddy. If you are in trouble, he can tell the lifeguard.



When you are at the pool you can only dive in water that is deep enough and you should never run.



Boat safety is a little bit different. Everybody needs a life jacket and you must stay seated while the boat is moving.




The Ocean has waves, currents, and animals. Flags show when it is unsafe to enter the water.




Uh-oh! A storm! Never swim when there is lightening. It is very dangerous.




Ah, safe and dry! Swimming is fun, just be sure to do it safely!






















#### Let's Review!

#### 1.) The "oa" sound

2.) Directions: this, that, these, those

3.) Prepositions: opposite and near

4.) Health and safety: Water safety

