



# Keeping In Shape

Unit 6: Lesson 10

# What are we learning this class?

ROSFDALF

ACADEMY

- Review "ew" sounds
- Personal Note Format
- Common expressions in a thank you note



# What sound do the letters "E" and "W" make when they are together?





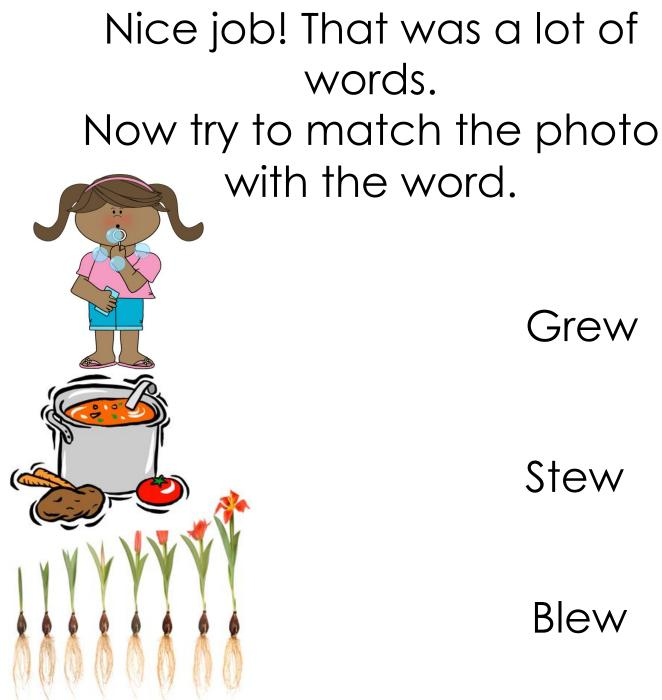


Can you guess the word being depicted?

You have <u>1 minute</u>. Race against your classmates and write a list of as many "ew" words as you can think of.





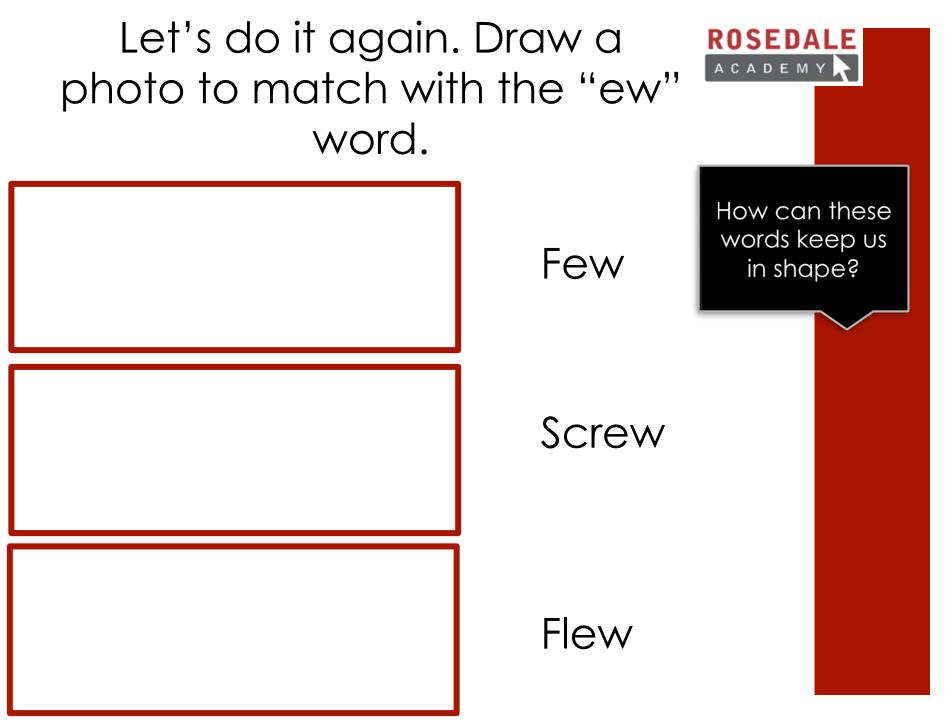




Grew

How are these words involved in keeping us in shape?

Blew





Nice matching skills. It is important to understand what each word means.



Now we will try to fill in some blanks! Pay attention to the <u>details</u> of each sentence.



# I planted a vegetable in the garden

# Tommy \_\_\_\_\_\_ bubbles outside.

\_tall.

### My mom made a healthy \_\_\_\_\_ for dinner.

## We \_\_\_\_\_ park last night.

that

a kite in the



Which of each sentence have you experienced? Have you had stew before? Let's practice writing sentences using our "ew" words.

ACADEM

Remember, sentences:

- Begin with a capital
- End with punctuation
- Involve a subject, verb, and an object.

Example: Bill kicked the ball.



#### Write a sentence using the words:






#### Stew





#### Write a sentence using the words:





# Great work!

Let's now look at some <u>personal notes</u>. These are used to thank people for something that they have done for us.



ACADEMY Dear, Mayor Murphy 3-12-13 in your time to read to us. The book you read was a wonderful book about books. Also thank you for keeping lowell a safe place. The doing great. Sincerly Tory Famping

Did you notice: Who is being thanked? Dear Grandma and Papa,

Thank you for the Castle Lego. It was the number one thing on my Wish List. I love it! I play with it a lot.

Love, Billy

> What similarities did you see between this letter and the last one? Circle important lines of the letter.

ACADEMY

# Nice job! What do you think we should include in a thank you letter?

1)	Dear,
2)	Thank you for the
3)	I really like it, and it was very nice of you to think of me.
4)	Thanks for making me feel special!
5)	Yours truly,

Great! We should include

- 1) Who we are sending the letter to
- 2) <u>Why</u> we are sending the letter
- 3) <u>What</u> we are thanking for
- 4) <u>A kind sentence</u>
- 5) <u>A closing sentence</u>

Dear,	
Thank you for the	
I really like it, and it was very nice of you to think of me.	
Thanks for making me feel special!	
Yours truly,	





## How can we thank people?



"Thank you so much"

"I appreciate your gift because..."

"You are so kind"

"It was so nice of you to..."

Let's practice writing our own thank ROSEDALE you phrase. Pretend someone gave you a delicious and healthy meal. How would you thank them?



Great work! In our next class, we will put our phrases together to create our own thank you letters.

Here are some people we might thank:




Teachers Mother Father Grandfather Mail Carrier



## Review!

- "Ew" words
- Personal Note Format
- Phrases to use in a thank you note





# Do you have any questions?

