

Keeping In Shape

Unit 6: Lesson 4





This class is a review!

- "OY", "EA", and "IE" sounds
- Simple past tense irregular verbs
- Using our senses
- Healthy activities and foods!






We learned about the OY, EA, and IE sounds.

Let's list a few words from each sound!

"EA" Words	"IE" Words
	"EA" Words



Write the sound next to the picture!



"EA", "OY", or "IE"?

Complete the sentences



1. I like to use _____ on my healthy sandwich.

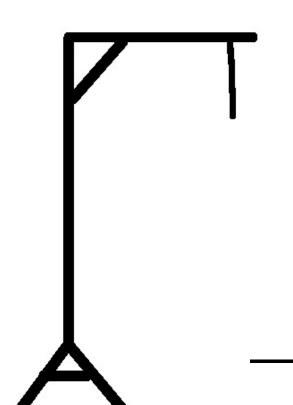
1. When it is cold outside, I wear my favourite ______.

2. When it is cold outside, I dream of going to a sandy ______.

- 3. My favourite dessert is ______. I like apple, cherry, and blueberry!
- 4. My dad wears a _____ when he goes to work.

Let's play hangman! Use an "OY", "EA", or "IE" word.

Give us a hint – what sound do the letters make?





Imagine you are playing outside with your friends. What do you see? What do you smell? Hear? Touch? Taste?



ROSEDALE


Use these photos to help you think of what you would see, smell, touch taste and hear outside. Write one sentence for each sense.



Take some time to ROSEDA think about this scene. What healthy snacks would you bring with













Predicting Events

What do you think will happen next in this photo? Write one sentence and share what you think with us.



Now let's look at past tense irregular verbs



Do you remember some irregular verbs we talked about? Type them below.





Let's Practice!

n healthy dir	nner yesterday.
1	healthy di

I (swim) _____ from one side of the pool to

the other.

I (run) _____ all the way to school this morning.

I (speak) _____ with my swim coach yesterday.



More Practice!

race yesterday.

I (go)	to the gymnasium last night.
I (feel)	hungry after my soccer game
I (give) yesterday.	my sister an apple to eat
I (is)	ahead of all of the runners in the

Review of Irregular Verbs

verb!

Let's make sure we all understand irregular verbs!
Pick one verb we practiced and write a sentence using your






Last week, we read a book about fruit!

List 5 facts about fruit.
Use these questions to help you.

How do they benefit us?
What are they good for?
What kinds of fruits are
there?

Where does fruit grow well?









Write the name of the fruit beside the picture. Would you like to taste the fruit one day?





Review

"OY", "EA", and "IE" words
Using our senses
Irregular Verbs
Fruit





Homework

Do you have any questions?