









# Hobbies Inside and Outside






















#### Last lessons learning goals

- ✓ Sounds of the letters 'ue'
- ✓ Create short sentences using 'ing' words
- ✓ Past progressive (I was sleeping)
- ✓ New sports hobby words
- ✓ Being a team player





















#### What will I learn today?







- ☐ Sounds of the letters 'EA'
- ☐ Identify the topic or main idea
- ☐ Fishing safety
- New fishing words
- ☐ Find the title, author and illustrator of a book



What hobby are we doing today?






## We are going FISHING!



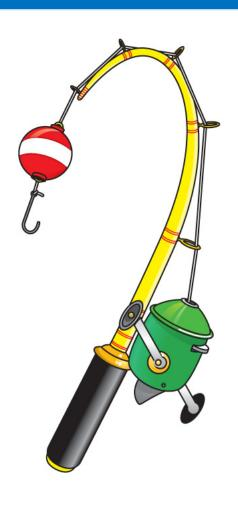




## Circle the fishing pictures







#### **Fishing Rod**

We hold the fishing rod when we go fishing! It is used to pull in the fish!





**Fishing Hook** 

We use a fishing hook to catch the fish in the water!





#### **Fishing Bait**

We use fishing bait to bring the fish to our fishing rods!





#### **Fishing Boat**

We ride in a boat when we go fishing!





Dock

Where we sit when we go fishing!






#### What did I just learn?



✓ New fishing words










## Fishing Safety





Make sure you are with a grown up when you go fishing!


Hooks are very sharp!

Water can be dangerous!



#### Taking care of nature

When you are done fishing make sure you clean up any garbage before you leave!





#### Taking care of nature

Put your trash in a trash can!

Other words for trash are: garbage and rubbish














- ✓ Taking care of nature
- ✓ Fishing Safety









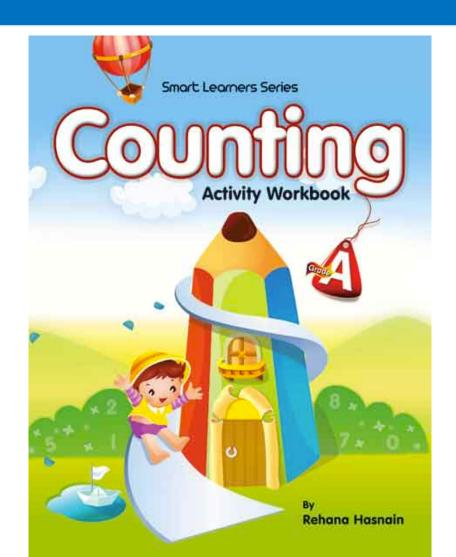
## Finding the title of a story

- The title is the name of the story
- The title tells what the story is about










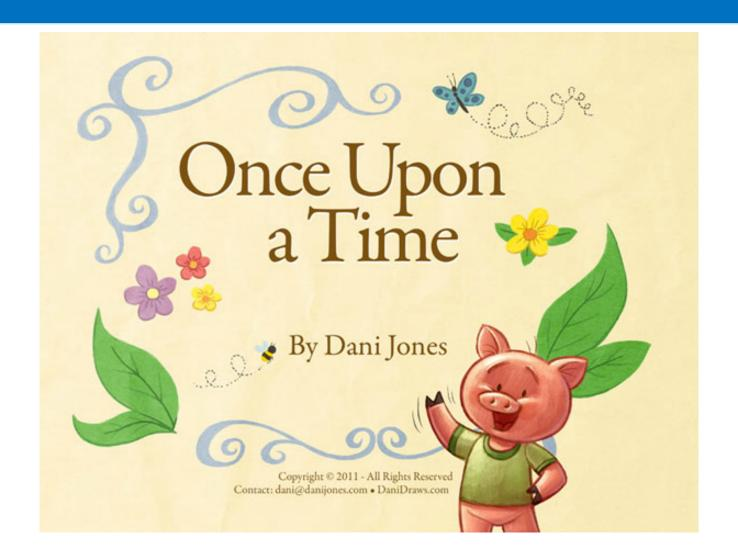




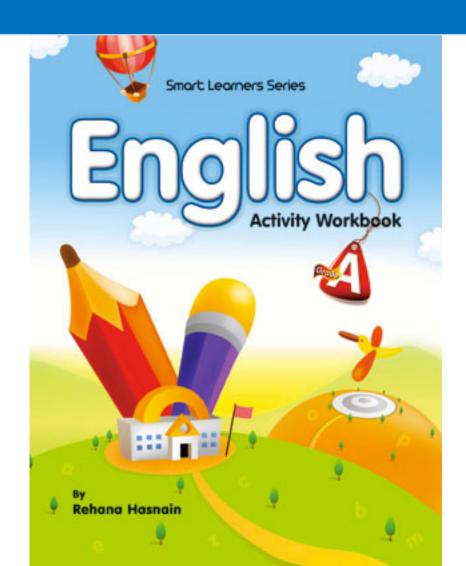
Story by Pratima Mitchell Pictures by Stephen Waterhouse

OXFORD











## Finding the author of the story

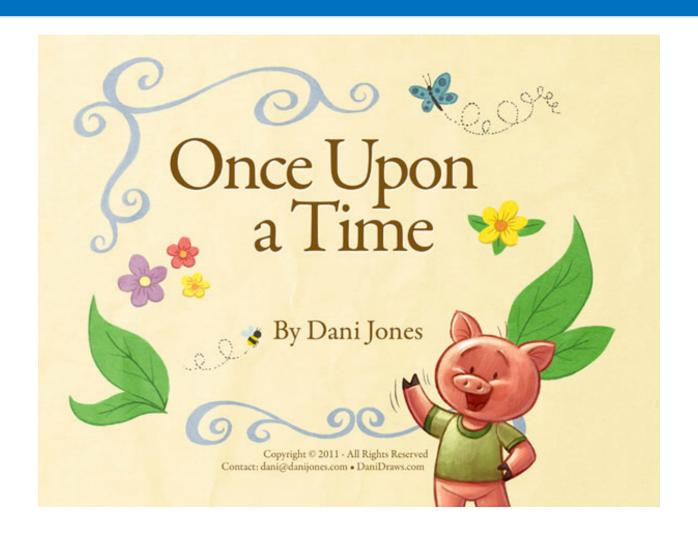
- The author is the name of the person who wrote the story
- The author can be found on the front of the book on the bottom





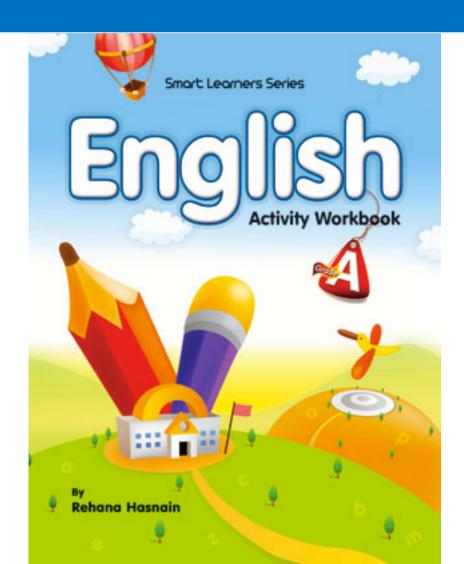


#### Circle the author of the story






## Circle the author of the story





#### Circle the author of the story





## Finding the illustrator of the story


- The illustrator is the person who drew the pictures for the story
- The name of illustrator can be found on the front of the book on the bottom near the author







#### Circle the illustrator of the story




Story by Pratima Mitchell Pictures by Stephen Waterhouse

OXFORD



#### Circle the illustrator of the story












✓ Locate and identify the title, author and illustrator of a book















#### Who is in our story?





















The kids hope to catch many fish! They want to have a fire and cook the fish for dinner! Yummy!



















The kids run back to the bus. It is time to go home. They had a very fun day fishing!





## What did the kids do today?

Today the kids ...





## Why did the kids run back to the bus?

The kids ran back to the bus...






#### What was the most important part of the story?





## Fishing Video!





## Fishing Video!

What happened in the video?

What did you see in the video?

What did you like about the video?






#### What did I just learn?



✓ Identify the topic or main idea












# Sound of the day!





## Sound of the day!







'E' like Elephant



## Sound of the day!





'A' like Apple

# Listen to your teacher read the sentences and fill in the 'ea' word

- 1. I have two \_\_\_\_\_ on my head that I listen with.
- 2. My favourite fruit is a \_\_\_\_\_ ! I love to eat it in the summer.
- 3. For breakfast I am going to \_\_\_\_\_ eggs and bread.
- 4. I will make a castle out of sand on the \_\_\_\_\_ .

# Listen to your teacher read the sentences and fill in the 'ea' word

- 1. I have two ears on my head that I listen with.
- 2. My favourite fruit is a peach! I love to eat it in the summer.
- 3. For breakfast I am going to eat eggs and bread.
- 4. I will make a castle out of sand on the beach.



# What do you like to eat?






### Tell your classmates about this beach



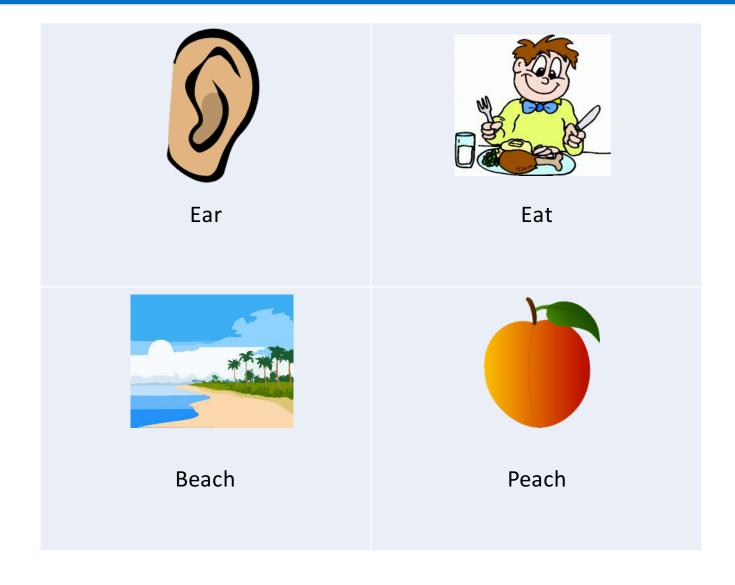


## Fill in the 'ea' word





## Fill in the 'ea' word








### What did I just learn?



✓ Sounds of the letters 'ea'










#### What did I learn today?

- ✓ Sounds of the letters 'EA'
- ✓ Reading focus: Identify the topic or main idea
- ✓ Fishing safety
- ✓ New fishing words
- ✓ Locate and find the title, author and illustrator of a book






# New words I learned today



Fishing Hook



Illustrator



Bait

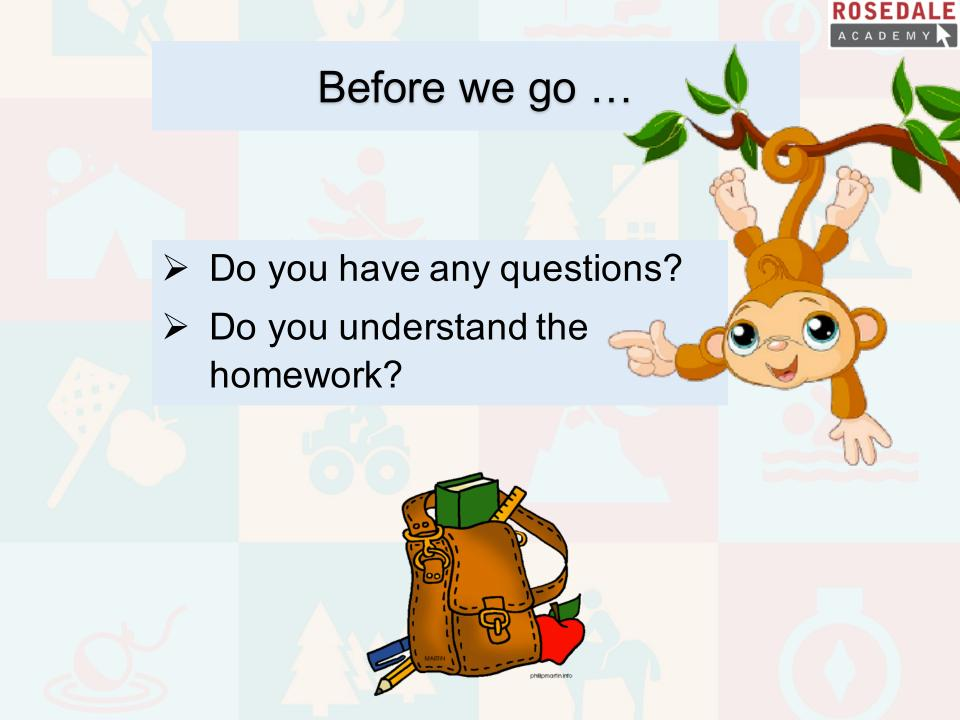


**Author** 

#### Homework!

- > Finish the worksheet
- Write sentences with the new words you learned today







#### Write a story about this picture on the whiteboard!

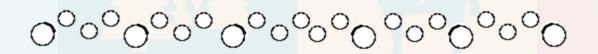


# 



#### Little Fish

One little fish Swam in his dish. He blew bubbles And made a wish. Allhe wanted was another fish To swim with him In his little dish. Another fish Came one day Toblowbybbles While they played. Two little fish Blowingbubbles In the dish. Swimmingaround Singingplish, plish, plish.





Write a story about this picture on the whiteboard!

